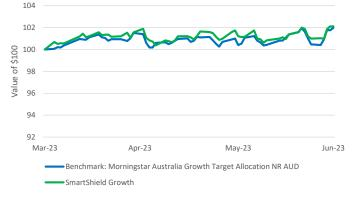
Milliman SmartShield Growth

Q2 2023

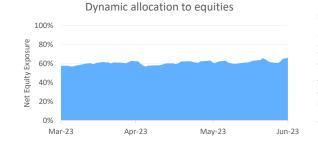
MARKET SNAPSHOT

Q2-2023 kicked off with significant volatility as the markets grew concerned about the repercussions of the failures of Silicon Valley Bank, Signature Bank, and Credit Suisse. In March, markets whipsawed amid widespread anxiety of bank runs and loss of stability within the financial sector. However, swift actions taken by central banks and regulators in the US and Switzerland helped to restore confidence within the financial sector. As markets continued to speculate on future policy decisions by central banks, global equity markets experienced robust growth, with MSCI World ex Australia (AUD) returning +7.6% for the quarter. Conversely, growth in Australian equities remained relatively muted during the quarter, as RBA maintained a more hawkish stance than the market's anticipation and continued to raise rates persistently. ASX 200 recorded a modest uptick of +1% for the quarter.

The SmartShield Growth portfolio demonstrated strong performance throughout 02-2023, aligning closely with its benchmark as the market experienced an upward trend fueled by growth in international equities. While the Even Keel strategy incurred some costs due to the rise in equities, the portfolio's complementary asset allocation tilt effectively mitigated some of these hedging expenses as intended. As a result, the SmartShield Growth portfolio delivered a commendable return of 2.11% for the quarter, outperforming the benchmark's return of 1.97%. It is important to note that the portfolio achieved this return with lower volatility than the benchmark, reflecting its ability to effectively manage risk. Performance over the quarter



SMARTSHIELD OVERLAY



Despite the undercurrent of concerns over inflation, uncertainties surrounding monetary policy, and the stability of the financial sector during the beginning of the quarter, the market has exhibited a notable level of stability over the past quarter. This can be attributed to the swift actions undertaken by central banks and regulators in addressing these concerns. As a result, SmartShield Growth portfolio has maintained a relatively stable hedge level, with the net equity exposure fluctuating modestly between 66% and 57% (maximum equity exposure sits at 80%).

The portfolio ended Q2-2023 with the risk management strategy positioned slightly defensively, with the dynamic equity exposure sitting at 66%. This level is expected to provide some dampening of market returns in the short term. In the long-term, the strategy is expected to provide material cushioning if the markets enter a sustained period of drawdown, and participate well on the upside if volatility subsides.

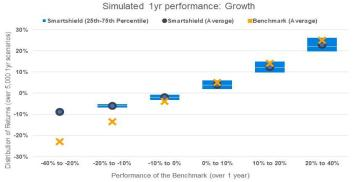
PERFORMANCE OUTLOOK

As we progress into the second half of 2023, the prevailing theme remains one of uncertainty, particularly surrounding the potential occurrence of a recession and the corresponding adjustments that central banks may make to their monetary policies.

As we move through this environment, managing risk is as important as ever, giving investors the confidence to stay invested, whatever the market conditions.

As a result of the SmartShield overlay's ability to dynamically adjust the hedge levels, the portfolio is well positioned should we enter into a case of a sustained market drawdown.

The portfolio's tilt toward growth assets will also allow it to participate on the upside once volatility and sentiment recovers to normal levels.



PERFORMANCE (net of fees ¹)	1 month ²	3 months ²	6 months	1 year	Since Inception p.a. ³
SmartShield Growth	0.88%	2.11%	4.74%	6.26%	2.28%
Benchmark: Morningstar Aus Growth Target Allocation NR AUD	1.55%	1.97%	6.36%	9.71%	4.01%

RISK METRICS SINCE INCEPTION	Volatility (Annualised)	Max Drawdown
SmartShield Growth	7.78%	-12.96%
Benchmark: Morningstar Aus Growth Target Allocation NR AUD	11.81%	-19.08%

¹Performances are calculated net of underlying investment cost and management fee. Fees applied on the benchmark = 90bps, it represents the average management fee charged by investible multi-asset diversified portfolios as published by Morningstar research.

²Aside from hedging strategy performance, short term performance relative to the benchmark differs due to imperfect performance tracking of the underlying sector ETFs against its benchmark on a month to month basis. This is mainly caused by difference in the period that performance is accounted for between various time zones, as well as difference in effective date of dividend distributions relative to the benchmark. These effects will largely be 'washed-out' when looking at a longer time horizon (e.g. 1 year). ³Inception Date: 3rd Mar 2020

BENEFITS

PORTFOLIO HOLDINGS

- Built-in portfolio protection
- Diversified
- · Dynamically managed
- · Low cost
- Flexibility & control
- · Participate in market upside



80% GROWTH ASSETS

iShares S&P 500 iShares MSCI EAFE Vanguard Australian Shares Even Keel - Global & Domestic Risk management Classes

20% DEFENSIVE ASSETS

BetaShares Australian High Interest Cash Vanguard Australian Fixed Interest Vanguard Global Aggregate Bond AUD Hedged Cash

Key Contacts

Durand Oliver Head of Distribution

Sydney, AU durand.oliver@milliman.com +61 (0) 403 148 057

For more information about Milliman, please call or visit us at:

Simon Ho

Portfolio Manager Sydney, AU simon.ho@milliman.com +61 (0) 401 874 948

+61 2 8090 9100 au.milliman.com

LIMITATIONS & DISCLAIMERS

This document has been prepared by Milliman Pty Ltd (ABN 51 093 828 418 AFSL 340679) ('Milliman'), who is the Portfolio Manager of the managed portfolio available through the HUB24 Managed Portfolio Service.

The information in this report is general information only and does not take into account your individual objectives, financial situation, needs or circumstances. The information is not intended to be financial product advice or legal advice. The suitability of the HUB24 Managed Portfolio Service to your needs and the suitability of a particular Managed Portfolio option depends on your individual circumstances and objectives and should be discussed with your adviser. Potential investors must read the Financial Services Guide ('FSG'), target market determination ('TMD') and HUB24 Managed Portfolio Service Product Disclosure Statement ('PDS'), along with any accompanying materials.

Ironbark Asset Management (Fund Services) Limited ABN 63 116 232 154 AFSL 298626 ('Ironbark', 'Responsible Entity', 'we', 'us', or 'our') is the issuer of the PDS and is the responsible entity of the HUB24 Managed Portfolio Service ARSN 645 039/41 (HUB24 Managed Portfolio Service', Scheme'). The HUB24 Managed Portfolio Service is a non-unitised registered managed investment scheme. The information contained in this document is not intended to be a definitive statement on the subject matter nor an endorsement that this Portfolio is appropriate for you and should not be relied upon in making a decision to invest in this product.

Milliman has desianed the Managed Portfolio options in Part 2 of the PDS offered through the HUB24 Managed Portfolio Service. No representations or warranties express or implied, are made as to the accuracy or completeness of the information, opinions and conclusions contained in this report. To the maximum extent permitted by law neither Ironbark, or its directors, employees or agents accept any liability for any loss arising in relation to this report. To the extent permitted by law, Ironbark, its employees, consultants, advisers, officers, and representatives are not liable for any loss or damage arising as a result of reliance placed on the contents of this document. While any forecasts, estimates and opinions in this material are made on a reasonable basis, actual future results and operations may differ materially from the forecasts, estimates and opinions set out in this material.

No guarantee is made as to the repayment of capital or the performance of any product or rate of return referred to in this material is made by Ironbark. Past performance is not a reliable indicator of future performance. Any investment is subject to investment risk, including delays on the payment of withdrawal proceeds and the loss of income or the principal invested. This document is not intended for distribution to, or use by, any person or entity in any jurisdiction or country where such distribution or use would be contrary to local law or regulation.

Milliman, Ironbark, their associates and their respective directors and other staff each declare that they may, from time to time, hold interests in securities that are contained in the HUB24 Managed Portfolio . Service

